An Ensemble Stacked four Layered Architectures for Image Retrieval

Shweta Salunkhe, S. P. Gaikwad, S. R. Gengaje

Abstract: It becomes possible to use large image server rapidly increasing. Content-Based Image Retrieval (CBIR) is an effective method for conducting its management and retrieval. This paper suggests the benefit of the image retrieval system based on content as well as innovative technologies. Compared to the shortcoming that the present system uses only a certain feature, this paper establishes a method that integrates color, texture and shape for image recovery and shows its additional benefit. Content Based image retrieval is a program that retrieves multiple images from an extensive collection of databases. The paper starts by explaining CBIR's fundamental aspects. Image Retrieval features such as color, texture and form will be addressed first. They address the similarity tests depending on which games are made and images are retrieved for a short time. The technique uses a four-layer structure that combines the characteristics of advancing inquiry and involves a combination of gabor and ripplet transition. Two image sets are obtained in the essential layer using the gabor and ripplet-based recovery techniques individually, as well as the top identified and critical images from the grapples of the top up-and-comer structure diagrams. The graph grapples use each individual part to recover six image frames from those in the image server as a demand for an increase in the next layer. The images throughout the six frames of images are analyzed for positive and negative information age in the third layer, and simpleMKL is correlated with acquiring expertise with proper examination subordinate variation loads to achieve the final result of image recovery. User interaction with the recovery system is critical for content-based image recovery, as dynamic request creation and adjustment can only be accomplished by including the user in the recovery process.

Keywords: GIST, Gabor Filter, Image Retrieval, Ripplet Transform, Support Vector Regression.

I. INTRODUCTION

Two strategies to searching and retrieving objects are generally available. The first is based on manually performed handwritten data by a person. This is called indexing of objects based on idea or text. A person defines and analyses the objects based on the content of the image, the caption, or the additional details. Representing an image with text, however, requires considerable effort and can be costly,

time-consuming. The secondary method, known as Content-Based Image Retrieval (CBIR) approaches, is used to address the shortcomings of the text-based approach.

Revised Manuscript Received on January 15, 2020

* Correspondence Author

Shweta Salunkhe*, Assosicate Professor, Dept. of Electronics, Bharati Vidyapeeth (Deemed to be University) College of Engineering, Pune,India. Email: shwetasalunkhe16@gmail.com

Dr. S.P. Gaikwad, Associate Professor, Dept. of Electronics, Bharati Vidyapeeth (Deemed to be University) College of Engineering, Pune,India. Email: spgaikwad@bvucoep.edu.in

Dr. S.R. Gengaje, Professor, Dept. of Electronics, Bharati Vidyapeeth (Deemed to be University) College of Engineering, Pune,India. Email: gosachin22@gmail.com

Retrieval Number: E5053018520/2020©BEIESP DOI:10.35940/ijrte.E5053.018520 Photos are automatically indexed in a CBIR model by simulating their valued features including color, texture, and form.

Such features are derived from the images automatically. We introduce an interactive similar image retrieval method in this paper and determine that color or texture characteristics are the most effective to reflect color image similarities. Our preliminary results show that the descriptors of color histograms are not active features as they do not recognize object pixel spatial information. Different images may also have identical distributions of color. However, our results indicate that features of the co-occurrence matrix recover objects that are far more important than other features of color and texture. In addition, the color-based image retrieval could be used in CBIR systems to improve accuracy. The color and texture function are extracted in the content-based image retrieval system and clustering is performed to group the related feature vector and extract the sample objects from each class of the object. In CBIR, the attributes of each image contained in the repository are retrieved and compared to the features of the requested image. There are two steps involved:

- Extraction feature is the process by which image features are extracted to a distinguishable extent.
- The second step is to combine these features to produce a visually similar result.

Ripplet and gabor features are two sorts of image depiction descriptors. Ripplet features are especially fit for dealing with close by image models or surfaces, while gabor features portray an image's general organization. One downside of the two highlights is that the photographs recovered reliably take after the other the equivalent yet might be unessential to the solicitation since remote perceiving images consistently address epic colossal trademark geographic scenes containing boundless and complex visual substance. The racket from unimportant substance as a rule frustrates them. Unquestionably, recuperation exactness can be immensely improved by organizing their characteristics. Since the component and algorithmic strategies are basically unique it's unquestionably not a splendid plan to clearly join specific portion vectors into one vector to improve image recovery accuracy. Despite the way that request advancement can achieve exact recuperation results, due to bogus positive recorded records the demonstration of request increase will with everything taken into account debase.

We first re-rank the images in the more than two records in the resulting layer and a while later get three sorts of graph catches: PH, PL, and PC. PH and PL are the two records ' top-situated images.

Published By: Blue Eyes Intelligence Engineering & Sciences Publication



PC contains tantamount typical photos of the two records. Using the gabor incorporate or the ripplet feature learning figuring, we take PH, PL, and PC as the request for recouping data base images. Thusly it is conceivable to get six records containing recuperated images. In the third level, by surveying the photos in the six records, positive and negative sets are picked. The parameters in Simple MKL are set up to merge the possible results of the recuperation, and we get the last images that have been recouped.

LITERATURE SURVEY:

The paper's underlying values were condensed when followed.

1) A story, four-layer graph based learning approach is being made to recuperate remote identifying images. The technique refines the main request commitment by joining it with the recouped images got top-situated. The idea of the results got utilizing ripplet or gabor feature procedures is checked and the orchestrated image sets are interwoven to create the last outcome of the recuperation. The precision of the recuperation is in a general sense improved without surrendering the flexibility of the procedure proposed.

2) Another system for expansion request is familiar that is solid with concentrate unreliable features. Its essential piece of slack is that various huge images are mined by a single data images instead of requiring multi-relevant images to be commitment by customers. An undeniably outrageous development demand images set is framed as before learning for the join recovery by getting the recovered images together with the principle request. The accuracy of the recovery of images may be enhanced through the set. The suggested technique can forget the insufficiency of recovery based on a particular image.

3) To connect with precise appraisal of the idea of every appearance, a novel system is displayed to join various image recuperation results. For gabor and ripplet features, Simple MKL is associated with learn suitable request subordinate blend loads. The different outcomes of the image recovery are interwoven to improve the exactness of the recovery.

Lei Wu et.al Undoubtedly, the most straightforward approach to scan for a suitable image is to sort the database images in the element space as per their good ways from the question image and return the nearest images. It is unfathomable to look straightly through a database for a database with billions of images, which is very predominant today, inferable from a great deal of time and memory cost [1]. Yali Li, and Shengjin Wang et.al, Propose another significant hashing technique for unattended applications for image recovery. The commitments are twice the same number of. To begin with, pseudolabels are created utilizing their overall qualities totaled from the pre-prepared system and utilized as self-managed information to improve preparing's goal work. Second, in this significant hashing system, versatile include learning is utilized to lead simultaneous hash work learning and uncontrolled learning of overall attributes [2]. Prashant Srivastava and Ashish Khare States the idea multiresolution include descriptors for CBIR. For catching differing level of subtleties, single goals handling of image demonstrates to be deficient. The utilization of multiresolution descriptors demonstrates to be very proficient in catching complex frontal area and foundation subtleties in an image [3]. Jiaohua Qin et.al., A calculation which joins the worldwide component and the nearby element is proposed. To start with, the GIST highlights of the question image and

every one of the images in the image library are separated. The worldwide comparability of two images is estimated by the Euclidean separation. The image database is recovered by the GIST highlight of the question image, and the outcomes are organized in climbing request of the likeness esteem. Second, the SIFT highlights of the inquiry image are removed just as the k sub-images which are at the front of the returned outcomes. At that point, we play out the component coordinating by utilizing BBF calculation [4].

G. V. Satya Kumar, P. G. Krishna Mohan, the proposed research work familiarizes with a clear, novel, yet strong surface component descriptor called neighborhood mean differential excitation design (LMDeP) for effective substance based image recovery. The fundamental technique of LMDeP is to explain differential excitation utilizing the mean of focuses over each rakish and outspread neighbor focuses. This empowers the LMDeP to bring powerful highlights by skimming the commotion impact of tempting neighbors over every nearby fix [5]. Mohammed Suliman Haji, Content-based Image recuperation (CBIR) is an Image search framework that doesn't depend upon physically apportioned clarifications; rather, CBIR occupations discriminative features to glance through an image. By refining features, a profitable recuperation instrument could be cultivated. The purpose of this investigation is to review features extraction and assurance that influence content-based image recuperation (CBIR) and information extraction from images using worldwide and neighborhood features, for instance, shape, surface and concealing [6].

Arshad Ahmed Jagirdar, V Suma, Presents the electronic image recovery based technique in the image databases. As image databases are made at a snappier rate, the enthusiasm for valuable resources has extended rapidly. Among them, Content-based image recovery is well known for surfing and glancing through images from huge databases. It is a use of PC vision to the issue of glancing through images in broad databases [7]. Xianglong Liu et.al. How to learn compact hash codes by improving complementarity between various hash functions. Most previous studies overcome this issue either by implementing time-consuming sequential learning algorithms or by creating hash functions that are subject to certain deliberate limitations [8].

Yuan Cao et.al., Image search in image include space can be viewed as a huge scale surmised nearest neighbor (ANN) search issue. As a result of their two favorable circumstances, hash positioning strategies were generally utilized for ANN looking: less memory use and raised pursuit viability. The hash positioning systems for the most part face two issues: twofold encoding and positioning of paired code. The focal point of this archive is on the last mentioned. In light of Hamming separation or topsy-turvy separation, the positioning of double hash codes is for the most part presented in present place of employment [9]. Xiang Zhou et.al., An epic chart convolutional organize based hashing system, named GCNH, which straightforwardly completes phantom convolution tasks on both a image set and a partiality diagram worked over the set, normally yielding likeness saving double installing. GCNH on a very basic level varies from ordinary diagram hashing techniques which embrace a partiality chart as the main learning direction in a

target capacity to seek after the parallel inserting [10].



Retrieval Number: E5053018520/2020©*BEIESP DOI:10.35940/ijrte.E5053.018520*

2246

II. METHODOLOGY

2.1 Gaussian Based Texture Descriptor (GTD):

Different approaches have been suggested over the past few years to develop comprehensive methods for extraction of features. Among the most effective strategies has been the use of the images represented by Gabor. GTD Features is a holistic descriptor interface extension. The Gabor channel (Gabor Wavelet) refers to a direct band-pass channel whose motivational reaction is characterized by an increased symphonic potential by a Gaussian power. A bi-dimensional Gabor channel defines along such lines a complicated sinusoidal plane with a common recurrence and direction balanced by a Gaussian envelope [1]. Gabor features for depiction are known to be reliable. Nonetheless, only a few methods use the phase function and typically perform worse than those that use the magnitude feature. Therefore, only the magnitudes of the Gabor coefficients are considered useful for extraction function This achieves an ideal objective in both spatial and recurrent areas.

> 2D odd-symmetric Gabor filter structures of our approach, with the following structure:

$$GHD(E)_{\theta_r, f_i, \sigma_p, \sigma_q}(p, q) = exp\left(-\left\lfloor\frac{p_{\theta_r}^2}{\sigma_p^2}\right\rfloor\right) \cdot \cos(2\pi f_i x_{\theta_r} + \varphi)$$
(1)

2.2 Multi-Scale Ripplet transform (MRT):

In order to bypass the wavelet containment, a ridgelet change [2,3] was introduced. Changing the ridgelet can overcome 1D singularities along a self-assertive heading (counting and vertical bearing). Ridgelet shift gives the position of the straight edges in the images as it depends on the change of the radon [4], Which is ideal for arbitrary path extricating lines. As ridgelet change cannot solve 2D singularities, Candes and Donoho proposed to change the original curvelet depending on the multi-scale ridgelet [5,6]. They subsequently suggested a shift in the second period curvelet [7,8]. Use smooth curves, curvelet switch can solve 2D singularities. In order to achieve anisotropic directionality, curvelet shift uses an illustrative scaling principle. From the point of view of microlocal investigation, curvelet change's anisotropic property ensures that 2D singularities are settled along C2 bends [9,7,8,10]. Like curvelet, contourlet [11,12] and bandlet [13] were proposed to determine 2D singularities.

In any case, it isn't clear why metaphorical scaling was picked for curvelet to achieve anisotropic directionality. Regarding, we have two request: is the informative scaling law perfect for a wide scope of points of confinement? If not, what scaling law will be perfect? To address these two request, we intend to summarize the scaling law, which brings about another change called ripplet change Type I. Ripplet switch Type I summarizes curvelet change by including two parameters, i.e., support c and degree d; subsequently, curvelet change is just an unprecedented occurrence of ripplet change Type I with c = 1 and d = 2. The new parameters, i.e., support c and degree d, give ripplet change anisotropy capacity of addressing singularities along self-self-assuredly shaped twists.

Substitute with discrete parameters $m_{i} = 2^{-j}$

$$\overrightarrow{n_r} = [o, 2^{-j}, r_1, 2^{-\frac{j}{d}}, r_2]^T$$

(2)

Forward transform

$$\begin{array}{l} R(j,\vec{r},l) = \\ \sum_{n_1=0}^{M-1} \sum_{n_2=0}^{N-1} f(n_1,n_2) \overline{\rho_{j,\vec{r},l(n_1,n_2)}} \end{array}$$
(3)

Nonlinear approximation (NLA)

Sort coefficient in descending order $|o_0| \ge |o_1| \ge |o_2| \ge \cdots |o_0| \ge |o_{n-1}| \ge |o_n| \ge \cdots$ Approximate signal by n-largest coefficients $g \approx \hat{g} = \sum_{i=0}^{n-1} o_i \phi_i$

 $\theta_l = \frac{2\pi}{c} \cdot 2^{-\lfloor j(1-1/d) \rfloor} \cdot l \qquad j, r_1, r_2, l \in \mathbb{Z}$

(4)

The ripplet change has the going with limits:

Multi-objectives: Ripplet change gives a dynamic depiction of images. It can logically unpleasant images from coarse to fine objectives.

• Good limitation: Ripplet limits have limited assistance in repeat territory and decay especially snappy in spatial space. So ripplet limits are all around confined in both spatial and repeat regions.

• High directionality: Ripplet limits arrange at various headings. With the growing of objectives, ripplet limits can obtain more headings.

· General scaling and support: Ripplet limits can address scaling with abstract degree and sponsorship.

· Anisotropy: The general scaling and reinforce bring about anisotropy of ripplet limits, which affirmations to get singularities along various curves.

• Fast coefficient spoil: The measures of ripplet change coefficients decay snappier than those of various changes', which implies higher imperativeness center limit.



Published By:

& Sciences Publication

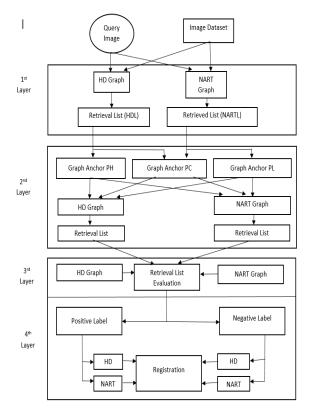


Figure 1. Architectural Block Diagram of Proposed System

2.3 Graph Construction Based On Nearest Query:

Only the query image is considered to be the marked image as well as the residual images were regarded unmarked.

For each query image for each actual device-based recovery process, a weighted cum-directed graph is constructed, wherein the weights on the edges are modeled on the recovery value or relevance.

=

E (V, G,

W)

(5)

V is a lot of vertices

G is a lot of edges and

W is a lot of edge weights.

Every image of the database refers to a vertex in C. For each image, we recognize its closest k neighbors and interface with edges related to the separation between the two vertices to the related vertices in C.

Given a image dataset Y= {y1,...,yl, yl+1,..., yn}. We recognize its closest neighbors per each image and interface the associated vertices in C with edges (E) connected to the separation of the two vertices(V). E refers to the similarity between vertices with the W weight defined by, $W_{ij} = exp\left(-\frac{d^2(Q_iA_i)}{\sigma y^2}\right)$

(6)

where d (V_i, V_j) refers to the range between both the vertices V_i and V_j , and W_{ij} is the edge weight of E_{ij} . σ is a Steady to monitor weight value and set as the middle spacing between all images. After that pairwise pertinence is acquired through greatest relationship calculation.

We have gotten two recovery image records by utilizing the diagram based all-encompassing and nearby element learning calculations. The two records speak to various recovery results and have diverse image courses of action.

2.4 Pilot Query Search:

As the new contribution to further optimize the recovery results, we select the top located images from the rundowns. To do this, we use the technique of re-positioning to obtain the objects in the top position as grapples of the map. Such stays will be considered as new inquiries at that stage to further improve the accuracy of the recovery.

To create exact chart stays for learning the joint pertinence of the all-encompassing and nearby highlights, it is important to decisively gauge the comparability among the images. We characterize the likeness level of the two images as the relative similitude score (RSS). RSS can be registered by utilizing the accompanying re-positioning strategy.

$$\begin{pmatrix} L_{Q} \\ L_{A1} \\ L_{A2} \\ \dots \\ L_{An} \end{pmatrix} = \begin{pmatrix} A_{1} & A_{2} & \dots & A_{m} \\ N_{11} & N_{12} & \dots & N_{1m} \\ N_{21} & N_{22} & \dots & N_{2m} \\ \dots & \dots & \dots & \dots \\ N_{m1} & N_{m2} & \dots & N_{mm} \end{pmatrix}$$

(7) Where,

Q is the question image

N is used to represent the retrieved image matrix.

A1, A2, \ldots , Am are the top situated pictures in the recovery brings about the main layer, which are put away in a rundown LQ.

The pictures in LQ are additionally utilized as questions to play out the pursuit. For instance, N11, N12, . . ., N1m are the inquiry aftereffects of A1. Also, every one of different pictures in LQ recovers the m best coordinating database pictures. At long last, m+1 records are produced.

We process the Normalized similitude score (NSS) between two pictures. The SS between the recovered pictures Nij and Q is determined by,

$$NSS(Q, N_{ij}) = norm || NSS(Q, A_i) . NSS(A_i, N_{ij}) ||$$
(8)

When NSS (Q, Nij) is processed, we initially think about the connection among Q and Ai. In the event that they are fundamentally the same as, numerous regular pictures exist in the rundowns LQ and LAi, and the spatial conveyances of the picture highlights are comparable between the two records.

After the pictures in H_LQ and L_LQ are reranked, the top recovered pictures are taken as the earlier information for further picture recovery. In the accompanying, we get three sorts of chart stays: PH, PL, and PC. PH and PL are the top reranked pictures of H LQ and L LQ, separately, though PC contains the regular pictures in both of the top reranked records (H_LQ and L_LQ). In the event that PC is no littler than the given similitude limit, the relating normal picture in the rundowns is taken as a chart grapple in PC. The previously mentioned procedure is preceded until the entirety of the basic pictures in H_LQ and L_LQ are navigated. We take PH, PL, and PC as question pictures to recover pictures from the picture database utilizing the learning calculation of comprehensive and neighborhood highlights presented in the primary layer. We mark these questions as the earlier information, where the estimations of the chart stays are generally equivalent to 1. In this manner, we acquire six recovery records through the two diagrams GH and GL. That is, through the chart GH, we independently infer three

recovered outcomes (LHH, LHL, and LHC) comparing to the inquiries PH, PL, and PC. In like



2248

manner, we additionally get other three recovered outcomes (LLH, LLL, and LLC) by GL. LHH and LLL are the aftereffects of support learning. LHL, LLH, LHC, and LLC are the consequences of the primer combination. We realize that LHL and LHC are the recovery results relating to the diagram GH of the comprehensive component, yet the questions are the chart grapples PL and PC which are not produced from GH. Likewise, LLH and LLC are the recovery results relating to GL, however the inquiries are the chart stays PL and PC which are not created from GL. LHC and LLC are likewise the consequences of the chart based learning calculation of all-encompassing and nearby highlights, which utilize the normal diagram grapples as the questions. This methodology can decrease the impact of some unseemly diagram stays on the recovery result to a limited degree.

2.5 Searching Based on Feature level Fusion:

To create the combination recovery aftereffect of various highlights, we survey the show of the recovered pictures in the previously mentioned six records and find comparative and divergent pictures. At that point, we gain capability with the heaps of all-encompassing and nearby highlights and related parameters of the combination. For the combination procedure, positive information and negative information are required. In this manner, we present a picture list (LG) that contains comparable pictures (positive information), just as a subsequent one (LD) that contains the divergent pictures (negative information).

We randomly selected a number of images from the bottom of the image to create LD, LHH, LHL, LHC, LLH, LLL, and LLC separately and stored them in LD.

The pictures in LHH, LHL, LHC, LLH, LLL, and LLC are re-positioned independently. The top situated pictures are typically fundamentally the same as the question picture and have a spot with a comparative class. We apply the recovery consistency to assess the previously mentioned re-positioned results. For instance, we select the cn top-positioned pictures from re-positioned LHH as the diagram grapples for a development inquiry. From the recovered outcome LHH, we can get a particular number of the top-positioned pictures by utilizing the recovery result assessment. These pictures are put away in the previously mentioned picture list LG.

The assessment procedures of other recovery records are equivalent to the procedure of LHH. To the recovered outcomes LHL, LHC, LLH, LLL, and LLC, we register their consistency degree and pick the great recovery results for the combination of the conclusive outcome. These pictures are likewise put away in LG.

After the assessment, we have to address the issue of acquiring the best combination loads. In the image records LG, Images are taken with accurate information and images are taken as negative information in LD with low proximity. By utilizing separation metric, we rework LG and LD as indicated by inquiry.

2.6 Fine Tuning Using SVR:

We train the parameters of ISVR through this data and the two features. ISVR chooses the blend of the component stacks by understanding a standard SVM movement issue dependent on an incline dive technique.

III. COMPUTATIONAL COMPLEXITY ANALYSIS

The standard procedure to express the multifaceted thought of one calculation is utilizing huge o documentation.

Acknowledge that we have n database pictures. The computational cost of the proposed procedure generally lies in the Four layers. In the essential layer, the picture recuperation is handled with the cost of O (n3 + n2). In the consequent layer, since the amount of re ranking is far not really n, the flightiness of the re ranking system can be immaterial. The cost for the resulting layer is O(n3 + n2). In the third and Fourth layer, the essential computational cost is for propelling the parameters in Distance metric and ISVR with the time multifaceted nature of O (N3 + lN2 + dlN), where d is the segment estimation, l is the amount of getting ready tests, and N is the measure of help vectors. Since d <<n and l<<n, in the third layer, different features can be interlaced quickly.

IV. INCREMENTAL SUPPORT VECTOR REGRESSION

SVM can be used as a backslide appear, keeping up all the essential features that add to maximal edge. ISVR uses vague benchmarks from the SVM for gathering, with only two or three minor changes. As an issue of first significance, since yield is a certified number it winds up being incredibly difficult to envision the present information, which has boundless possible results. By virtue of backslide, an edge of obstruction (epsilon) is set in estimation to the SVM which would have viably requested from the issue. However, other than this reality, there is moreover an increasingly confounded explanation; the estimation is progressively tangled thusly to be taken in thought. In any case, the standard idea is constantly the equivalent: to restrain botch, individualizing the hyper plane which expands the edge, recalling that bit of the screw up is persevered. Kernel functions:

For Polynomial

$$RBF(f_i, f_j) = exp\left(-\frac{|\mathbf{f}_i - \mathbf{f}_j|^2}{2\sigma^2}\right)$$

For Gaussian RBF

V. EXPERIMENTS AND RESULTS

(9)

CIFAR -100 will be harder to classify and will come with new barriers which we will need to overcome. It is a collection of the image which is commonly used to train machine learning and computer vision algorithms. The cifar-100 (Canadian institute for advanced research) has 100 classes containing 600 images each. There are 500 training images and 100 testing images per class.

To check the system stability, proposed method is compared with some well-known and recent methods.

BOW-HE [12]: A non-deep approach that jointly optimize Bag-of-Words and embedding methods for CBIR.

Siamese [13]: Two-stream CNNs that take a pair of images as the input and output the similarity scores.

Crow [14]: A state-of-the-art method on image retrieval which is based on aggregated deep convolutional features

with cross-dimensional weighting.

& Sciences Publication

Published By:



Retrieval Number: E5053018520/2020©BEIESP DOI:10.35940/ijrte.E5053.018520

Selective [15]: A state-of-the-art method on image retrieval which is based on selective deep convolutional features. R-MAC [16]: A state-of-the-art method on image retrieval which is based on a global representation obtained by aggregating many region-wise descriptors based on the convolution maps.

Table 1 : CIFAR-100 images retrieved by proposed method Correctly					
Class	Class name	Correctly Retrieved	Accuracy		
S Lo I BA ??	Aquatic mammals	96	0.991		
* 1	Fish	95	0.9915		
	Flowers	97	0.9945		
V & 257 0	Food containers	96	0.995		
	Fruit and vegetables	95	0.988		
	Household electrical devices	94	0.9635		
	Household furniture	96	0.9875		
10 1 1 1 1 1 1 1 1 1 1 1 1 1 1 1 1 1 1	Insects	95	0.9945		
SAL AL COLS	Large carnivores	95	0.9935		
	Large man-made outdoor things	94	0.9955		
	Large natural outdoor scenes	93	0.996		
	large omnivores and herbivores	95	0.993		
I & Q & J	Medium-sized mammals	94	0.988		
🔊 (), 😚 🎒 👔	Non-insect invertebrates	94	0.9935		
	People	95	0.996		
	Reptiles	95	0.9945		
	Small mammals	93	0.9925		
	Trees	92	0.992		
	Vehicles 2	97	0.9955 and Eng		

Table 1 : CIFAR-100 images retrieved by proposed method

Retrieval Number: E5053018520/2020©*BEIESP DOI:10.35940/ijrte.E5053.018520* Published By: Blue Eyes Intelligence Engineering & Sciences Publication



	Vehicles 1	96	0.9965
--	------------	----	--------

Table 2: Performance Analysis of proposed method for CIFAR-100					
ACU	TPR (Sensitivity)	TNR (Specificity)	FAR	FRR	PRECISION
0.991	0.96	0.992631579	0.0021164	0.1272727	0.96
0.9915	0.95	0.993684211	0.0026413	0.1121495	0.95
0.9945	0.97	0.995789474	0.0015831	0.0761905	0.97
0.995	0.96	0.996842105	0.0021075	0.0588235	0.96
0.988	0.95	0.99	0.0026511	0.1666667	0.95
0.9635	0.94	0.964736842	0.0032626	0.4161491	0.94
0.9875	0.96	0.988947368	0.0021243	0.1794872	0.96
0.9945	0.95	0.996842105	0.002633	0.0594059	0.95
0.9935	0.95	0.995789474	0.0026357	0.0776699	0.95
0.9955	0.94	0.998421053	0.0031529	0.0309278	0.94
0.996	0.93	0.999473684	0.0036726	0.0106383	0.93
0.993	0.95	0.995263158	0.0026371	0.0865385	0.95
0.988	0.94	0.990526316	0.003178	0.1607143	0.94
0.9935	0.94	0.996315789	0.0031596	0.0693069	0.94
0.996	0.95	0.998421053	0.0026288	0.0306122	0.95
0.9945	0.95	0.996842105	0.002633	0.0594059	0.95
0.9925	0.93	0.995789474	0.0036862	0.0792079	0.93
0.992	0.92	0.995789474	0.0042105	0.08	0.92
0.9955	0.97	0.996842105	0.0015814	0.0582524	0.97
0.9965	0.96	0.998421053	0.0021042	0.030303	0.96

Table 3: Comparison of proposed method with Existing Methods

Table 5. Comparison of proposed method with Existing Methods					
Proposed Method	BOW-HE [12]	Siamese [13]	Crow [14]	Selective [15]	R-MAC [16]
0.991	0.971	0.973	0.977	0.987	0.979
0.9915	0.9881	0.9884	0.9889	0.9899	0.9891
0.9945	0.9919	0.9923	0.9928	0.9935	0.9930
0.995	0.969	0.972	0.978	0.981	0.978
0.988	0.967	0.971	0.973	0.979	0.971
0.9635	0.9615	0.9617	0.9620	0.9630	0.9621
0.9875	0.9854	0.9857	0.9859	0.9870	0.9863

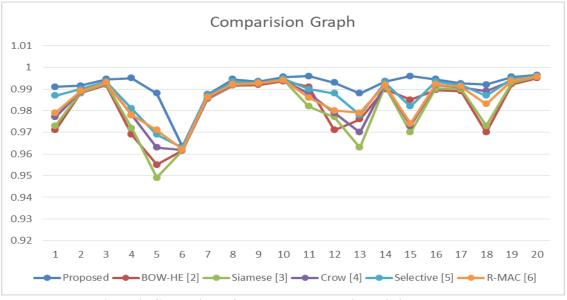


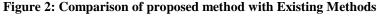
Published By:

Blue Eyes Intelligence Engineering & Sciences Publication

An Ensemble Stacked four Layered Architectures for Image Retrieval

0.9945	0.9916	0.9919	0.9922	0.9935	0.9923
0.9935	0.9919	0.9925	0.9928	0.9929	0.9927
0.9955	0.9936	0.9941	0.9940	0.9948	0.9941
0.996	0.980	0.982	0.988	0.990	0.986
0.993	0.972	0.977	0.979	0.988	0.980
0.988	0.956	0.963	0.970	0.978	0.969
0.9935	0.9900	0.9912	0.9920	0.9930	0.9919
0.996	0.955	0.970	0.973	0.982	0.974
0.9945	0.9896	0.9902	0.9919	0.9935	0.9921
0.9925	0.9891	0.9900	0.9908	0.9918	0.9911
0.992	0.970	0.973	0.984	0.987	0.983
0.9955	0.9921	0.9930	0.9938	0.9947	0.9939
0.9965	0.9950	0.9955	0.9958	0.9959	0.9957





VI. CONCLUSION

This Paper explored the principle parts of a substance based image recovery framework; including image include portrayal, ordering, question handling, and inquiry image coordinating and client's communication, while featuring the present best in class and the key-challenges. It has been recognized that it stays a lot of space for potential improvement in the advancement of substance based image recovery framework because of semantic hole between image likeness result and client's recognition. Commitments of delicate figuring approaches and normal language handling strategies are particularly required to limit this hole.

REFERENCES

- Lei Wu, Hefei Ling, Ping Li, Jiazhong Chen, Yang Fang, And Fuhao Zou, "Deep Supervised Hashing Based on Stable Distribution", Digital Object Identifier 10.1109/ACCESS.2019.
- Yuxuan Zhu, Yali Li, and Shengjin Wang, "Unsupervised Deep Hashing with Adaptive Feature Learning for Image Retrieval", IEEE Signal Processing Letters, VOL. 26, NO. 3, MARCH 2019.
- Prashant Srivastava and Ashish Khare, "Content-Based Image Retrieval Using Multiresolution Feature Descriptors", Springer Nature Switzerland AG, 2019.
- Bei Xie, Jiaohua Qin, Xuyu Xiang, Hao Li and Lili Pan, "An Image Retrieval Algorithm Based on GIST and SIFT Features", International Journal of Network Security, July 2018.
- G. V. Satya Kumar, P. G. Krishna Mohan, "Local mean differential excitation pattern for content based image retrieval", Springer Nature Switzerland AG, 2018.



Published By: Blue Eyes Intelligence Engineering & Sciences Publication

- Mohammed Suliman Haji, Mohammed Hazim Alkawaz, Amjad 6. Rehman, Tanzila Saba*," Content-based image retrieval: a deep look at features prospectus ", Int. J. Computational Vision and Robotics, Vol. 9, No. 1, 2019.
- 7. Arshad Ahmed Jagirdar, V Suma," A Digital Image Retrieval Based Technique in the Database by Using CBIR Method", ICIRCA, 2018.
- Xianglong Liu, Yadong Mu, Danchen Zhang, Bo Lang, and Xuelong Li, 8. "Large-Scale Unsupervised Hashing with Shared Structure Learning", IEEE transaction on cybernetics, VOL. 45, NO. 9, September 2015.
- Yuan Cao, Heng Qi, Jien Kato, and Keqiu Li, "Hash Ranking with 9 Weighted Asymmetric Distance for Image Search", IEEE transactions on computational imaging, VOL. 3, NO. 4, DECEMBER 2017
- 10. Xiang Zhou, Fumin Shen, Li Liu, Wei Liu, Liqiang Nie, Yang Yang, and Heng Tao Shen, "Graph Convolutional Network Hashing", IEEE TRANSACTIONS ON CYBERNETICS, 2018.
- 11. Canadian institute for advanced research dataset (https://www.cs.toronto.edu/~kriz/cifar.html)
- 12. S. Wei, D. Xu, X. Li, and Y. Zhao, "Joint optimization toward effective and efficient image search," IEEE Trans. Cybern., vol. 43, no. 6, pp. 2216-2227, Dec. 2013.
- 13. S. Zagoruyko and N. Komodakis, "Learning to compare image patches via convolutional neural networks," in Proc. CVPR, Jun. 2015, pp. 4353-4361.
- 14. Y. Kalantidis, C. Mellina, and S. Osindero, "Cross-dimensional weighting for aggregated deep convolutional features," in Proc. Eur. Conf. Comput. Vis., 2016, pp. 685-701.
- 15. T. Hoang, T.-T. Do, D.-K. Le Tan, and N.-M. Cheung, "Selective deep convolutional features for image retrieval," in Proc. ACM Multimedia Conf., 2017, pp. 1600-1608.
- 16. A. Gordo, J. Almazán, J. Revaud, and D. Larlus, "Deep image retrieval: Learning global representations for image search," in Proc. Eur. Conf. Comput. Vis. Amsterdam, The Netherlands: Springer, 2016, pp. 241-257.

AUTHORS PROFILE



Mrs. Shweta Salunkhe Research Scholar, Electronics Department, Bharati Vidyapeeth (Deemed to be University), College of Engineering, Pune.

Area of Interest: Image Processing, LMISTE



Dr. S. P. Gaikwad, Associate Professor, Department of Electronics, Bharati Vidyapeeth (Deemed to be University), College of Engineering, Pune.

Qualification: PhD

Area of Interest: Image Processing, Communication Engineering, LMISTE



Dr. S. R. Gengaje Associate Professor, Department of Electronics, Bharati Vidyapeeth (Deemed to be University), College of Engineering, Pune. Qualification: PhD

Area of Interest: Image and Video Processing



Published By:

& Sciences Publication